

# WORLD KIDNEY DAY- 2016 <u>Slith</u>



c of Turke Ministry of Health lephrology

GÐ



Ayla Sau

# HAND IN HANDE WITH OUR PEOPLE

# Kidney Disease & Children Act Early to Prevent It!

I-Our Social and Scientific and Educational Activities Yenimahalle Belediyesi 50. Yıl Dört Mevsim Tiyatro Salonu - ANKARA



10th March 2016 World Kidney Day was celebrated with the participation of nursery school pupils who were applauded excitedly when they entered with flags and baloons. They received acclaim when they wrote WORLD KIDNEY DAY each one holding one letter singing the song of "Healthy Life".

### **Healthy Life The Song**

### **Healthy Slogans**

After the song, pupils promised to pay attention to their health by shouting the following slogans.



Waking up in the morning I go to the bathroom right away



**Cleaning starts by firstly washing** hands. I washed my hands.



Then my face I rinsed it thoroughly Not to hurt my eyes First the hands Then the face A little soap Alittle foam continues.....



Erken Hareket Et ve Önle!

I will not eat processed food. I will avoid salt I will often wash my hands I will eat fruit and vegetables. I will drink milk

I will not watch too much (TV, or the tablet, the computer, the smart phone) I will play football outside with my friends

I will drink a lot of water. I will not eat junk food I will often go to the toilet I will visit my doctor at least once a year

NEYİ

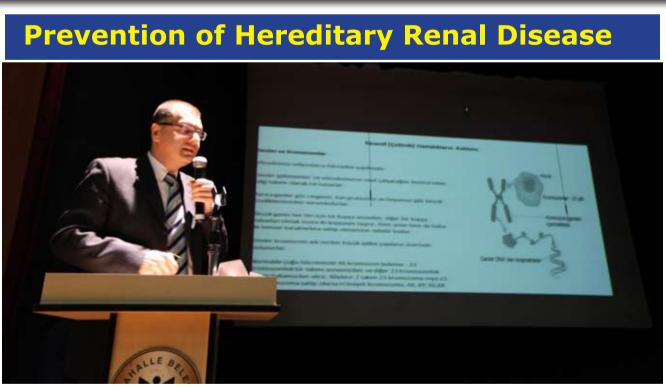
SİLECEĞİM



**President of Anatolian Kidney Foundation** 

We preferred to celebrate the World Kidney Day this year with children and thepublicby performing scientific, social and educational activities. Open Forum 1 and 2 hosted pediatric nephrologists, followed by the questions asked by the public. The answers by the experts were applauded by the public.

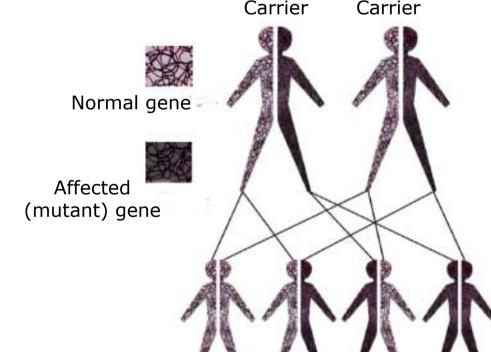
After the opening ceremony, the importance of World Kidney Day was emphasized by Prof. Dr. Ayla San.



Assoc. Prof. Dr. Fatih Özaltın Hacettepe University Medical School **Department of Pediatric Nephrology** 

## **OPEN FORUM - I**

#### The inheritence of recessive genes from parents



#### What is hereditary disease? • Diseases which are inherited through

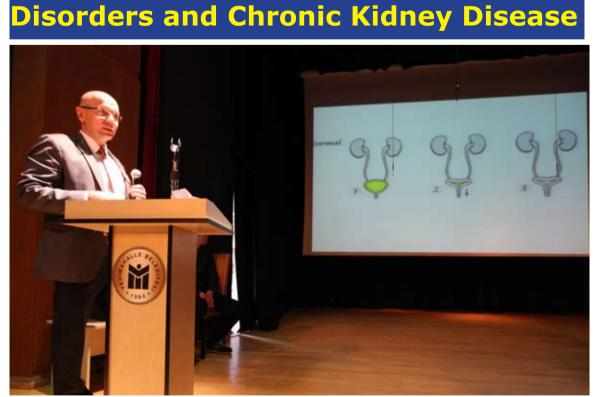
- genes from generation to generation.
- Recessive hereditary diseases
- Dominant hereditary diseases
- The inheritence of recessive genes from

parents.

Do not prefer intermarriage to protect (to avoid) from diseases.

If there are more than one person with a kidney disease in a family:

- Regular monitoring of development of children.
- Investigating the reasons for excessive consumption of water and excretion.
- Investigating the reasons for wetting the bed.



**Congenital Kidney Diseases, Urination** 

Changes determined in **Kidney and urinary tract** before birth.

• It is possible to determine the expansion in kidney and urinary tract




• It is identified in • 5% of all pregnancies • 50% of prebirth problems.

Did you know These children should be monitored by that some a pediatric urologist every six months urological

Normal (Voiding) ST.

emergence of recessive diseases.









Prof. Dr. Tarkan Soygür **Ankara University Medical School Department of Pediatric Urology** 

before birth through ultrasonography. • Starting protective antibiotics after birth. • Check up with ultrasonograph and voiding sistouretrography (VCUG).

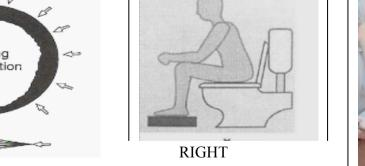
• Renal sintigraph (MAG, 3) after 6 weeks



**Genetic factors** 



conditions can be diagnosed before birth? Voiding Dysfunctior







Problems like wetting, constipation and others should be monitored and A child delaying / urine treated as soon as possible.

Vaginal Leakage in girls

• Infections called vulvovaginal due to negligence of hygiene can be detected. • Hasty attitude after excretion can lead to the wetness of the genital region.

#### **Nocturnal Enuresis, Bedwetting**



Prof. Dr. Esra Baskın **Başkent University Medical** School Department of Pediatric Nephrology

#### • Enuresis is wetting clothes or the bed in inadequate way. • It is not normal to wet more than twice in a month after 5 years of age.

It is mostly seen among unprivilaged uneducated low socioeconomic state.

Diagnosis

• Mid urine

amount.

• Urine analysis

• Urine Culture

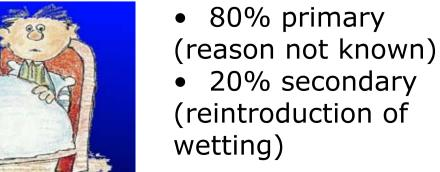
• Sterilized bag,

• Clean sample

(>5 leucocyte,

10000 CFU/ml)

acquisition





It is seen more frequently in twins identical (655-70%) than fraternal twins (35%-40%).

**Urinary Tract Infection** 

(UTI) Dianosis

- **Sleep Disorder** Misconception about bedwetting • It is not laziness that is the cause • It is not the child's fault. Why doesn't the child wake up hen the bladder is full? • It is not intentional. • It is not psychological.
  - - It is not improved with punishment. • It is not overcome by waking
    - the child for toilet at night.
    - It is not improved by circumcirsion mensturation,
    - marriage, or military service.

evidence.

Unless it is treated: Lack of selfconfidence • Shyness Lack of self-respect

- child. Social isolation • Journal / Diary for • Becomes more excretion. evidential as age
  - Restriction of fluid consumption.

Supportive

**Treatment:** 

• Motivating the

family and the

- Excretion before
- going to bed.
- Waking up at night
- Restriction of fluid with gas and caffein.

Conclusion

- up during sleep.

• Risk factors in children are UTI with

#### **Urinary Tract Infections**

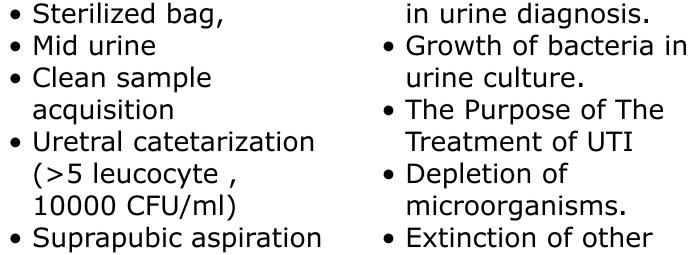


Prof. Dr. Sevcan Bakkaloğlu Ezgü **Gazi University Medical School Department of Pediatric** Nephrology



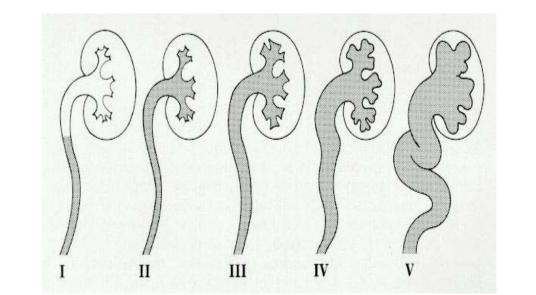
**Urinary Tract** Infection • Mostly seen acute bacterial infection during childhood.

• 11% in girls • 36% in boys. • 13 % in children with fever (UTI).



- microorganisms.
- Suprapubic aspiration (23G, mid) Bacteria symptoms. growth in any • Prevention of repetition.

**Voiding Sistouretrography** • Vesicouretral reflu and its extent • >5 Leucocyte emergence • Posterior uretral valve (PUV) • Abnormalities in Vesicouretral Wall.



Ultrasonography in Pregnancy • Children who are determined to have any renal disorder or UTI should / must be monitored regularly. • Does Circumcision Reduce UTI? • Existence of data based on

#### **Sterilized Piuria**

increases

• Negatively affecsts

success in career

and private life

#### • Negativity of piuria despite the existence of leucocyte. • Dehydration • Vaginitis • Irritation of the urethra and meatus Renal stone

• Interstitial Nephritis • Cystic renal disease • Glomerulonephritis • Tuberclosis • Appendicitis

#### fever, developmental disorder, reflu with fever, expansion or contraction in urinary tract. • USG is a benefitial process. • Considering hygiene rules. • Correct toilet habit. • Prevention of excretion and

- constipation problems.
- Consultation to a Professional in case of complaints



**Alarm Treatment**